Product data sheet

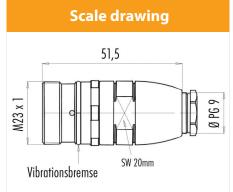
Power connectors

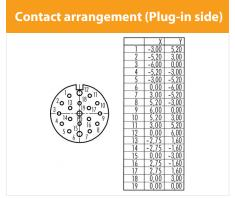


Product description M23 coupling socket, Contacts: 19, 6.0 - 10.0 mm, shielding is not possible, solder, IP67

Area **M23 series 623** Order number **99 4640 00 19**







You can find the assembly instructions on the next page.

Technical data

General values

Connector design
Connector locking system
Termination
Arrangement of contacts
Wire gauge (mm)
Wire gauge (AWG)
Cable outlet
Upper limit temperature
Lower limit temperature
Customs tariff number
Packaging Unit

coupling socket screw solder clockwise 16x1.00 / 3x1.50 mm² 16x18 / 3x16 6.0 - 10.0 mm 125 °C - 20 °C 85369010 20

Electrical values

Rated current (40 °C) 16 x 8 A / 3 x 10 A Rated voltage 150 V Rated impulse voltage 1500 V Pollution degree Overvoltage category П Insulating material group Insulation resistance $\geq 10^{10} \, \Omega$ EMC compliance shielding is not possible Degree of protection Mechanical operation > 50 Mating cycles

Material

Contact material CuSn (bronze)
Contact plating Au (gold)
Contact body material PBT/PA66
REACH SVHC CAS 7439-92-1 (Lead)

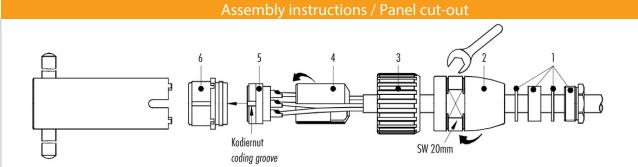
Product data sheet

Power connectors



Product description M23 coupling socket, Contacts: 19, 6.0 - 10.0 mm, shielding is not possible, solder, IP67

Area **M23 series 623** Order number **99 4640 00 19**



- Push the cable screw connection (1), adapter (2) and coupling nut (3) onto the cable.
- Strip the cable coating by 20 mm.
- Trim foil, filler and inner insulation.
- · Strip the single wires by 3.5 mm, twist and tin.
- · Solder the single wires to the contacts.
- Insert the distance shell (4).
- Guide the insert (5) and distance shell (4) into the insert ring (6), mind that
 the desired coding groove of the insert (6) is pushed into the coding bar.
- Screw the adapter (2) as tight as possible.
- Screw the cable gland (1) as tight as possible.

Please note: torque for clamping screw for contact insert (5) with screw contacts:

- max. 0.1 Nm for screw contacts with mating dia. 1 mm
- max. 0.2 Nm for screw contacts with mating dia. 2 mm

Product data sheet

Power connectors



Product description M23 coupling socket, Contacts: 19, 6.0 - 10.0 mm, shielding is not possible, solder, IP67

Area **M23 series 623** Order number **99 4640 00 19**

Security notices

The connector must not be connected or separated under load. Non-observance and incorrect use can result in personal injury.

The connectors are designed for use in plant, control system and electrical equipment. The end user is responsible for checking whether the connectors are suitable for use in other applications.

Connectors used in electrical circuits containing hazardous life parts must only be assembled and used by or under the supervision of persons with the requisite electrotechnical training, taking the applicable regulations and standards into account.

Connectors with degree of protection IP 67 and IP 68 are not suitable for use under water. When used outdoors, the connectors must be separately protected against corrosion. For further information about IP degrees of protection refer to 'Technical support' in the Download Centre.

To lock the cable connector to the equipment connector, the threaded ring is tightened until it is 'finger-tight' (approx. 50 cNm).